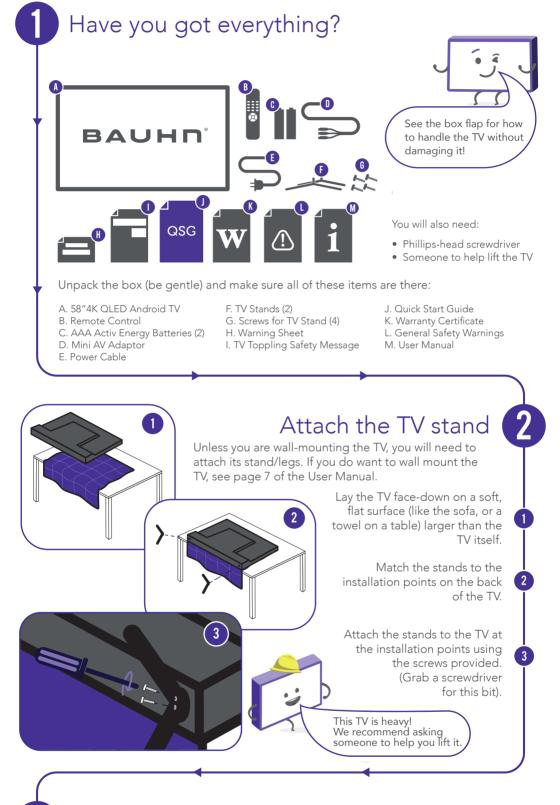


Quick Start Guide

Model: ATV58UHDG-0320

Hey! Let's get your new TV ready to use, fast!



Which plug goes where?

Want to hook up your new TV to the internet, a DVD player or something else? Use the basic guide below to see what the plug and port should look like for different connections.

You can find more of these on pages 10 - 11 of the User Manual.

(These cables do not come with your TV, however we have included a Mini AV adaptor for you.)



3

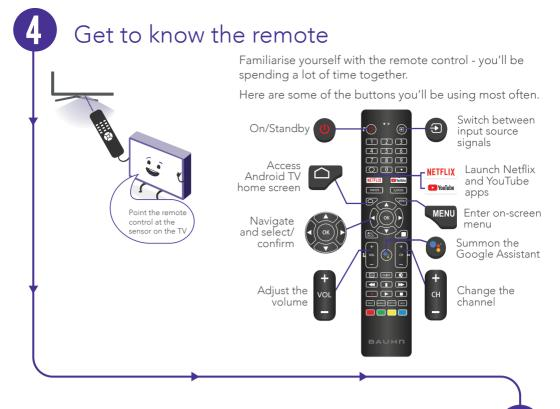
Use this to connect your soundbar, amplifier, digital receiver, or other external audio equipment.

Use this connection for a DVD player, gaming console, computer and camera. (If your device doesn't have HDMI, you can use the Mini AV adaptor provided with your TV.)

To watch free-to-air TV channels, you need an antenna connection.

Use this cable to connect the TV to your modem for internet access. This TV also has Wi-Fi connectivity.





On-screen set-up

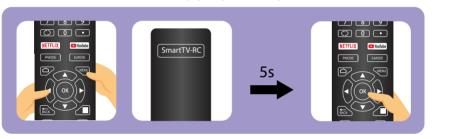
5

Follow the on-screen set-up prompts to pair voice-enabled remote with the TV, connect the TV to the internet, sign in to Google Account and tune TV channels.

How to pair the remote control:

 Press and hold the LEFT and MENU buttons simultaneously for 5 seconds.
When the name of the remote control appears on the screen, select the name and press the OK button.

3. If pairing is unsuccessful, please wait a few seconds and try again or you can do this later by going to Settings > Remote & Accessories.



Uh-oh, this isn't right...

Set-up not going smoothly? We've got you! We just need you to check a few things first:

Is it plugged in?

ťJ

A new TV is exciting! So it's easy to forget something simple - like plugging it into the power outlet. Psst... make sure the outlet is switched ON.

Look at the manual!

More often than not, the answer you need is right there in the User Manual. The troubleshooting section on pages 44 - 45 may come in handy for tricky stuff.

Ok, time to give us a call

What? You mean the User Manual didn't have ALL the answers? Speak to us! We'd love to help you get up and running as quickly as possible. Call our **After Sales Support** on **1300 886 649**.

Operating hours: Monday-Friday, 8:30am-6pm; Saturday, 9am-6pm AEST



Your new TV is ready to enjoy!

Well done, you made it. Now sit back and relax... your new TV is automatically covered by a 1-year warranty. How nice!

